REPL::ANNUAL GENERAL MEETING::VOLUNTARY

Issuer & Securities

Issuer/ Manager

QAF LIMITED

Security

QAF LIMITED - SG1A49000759 - Q01

Announcement Details

Announcement Title

Annual General Meeting

Date &Time of Broadcast

17-Apr-2025 17:34:59

Status

Replacement

Announcement Reference

SG250327MEETVEIF

Submitted By (Co./ Ind. Name)

Serene Yeo

Designation

Company Secretary

Financial Year End

31/12/2024

Event Narrative

Narrative Type	Narrative Text	
Additional Text	Please see attached Notice of Annual General Meeting dated 27 March 2025.	
Additional Text	Announcement providing (a) QAF Group Financial and Business Highlights FY2024; and (b) replies to substantial and relevant questions from shareholder(s).	

Event Dates

Meeting Date and Time

25/04/2025 11:00:00

Response Deadline Date

22/04/2025 11:00:00

Event Venue(s)

Place

Venue(s)	Venue details
Meeting Venue	William Pickering Ballroom, Level 2, PARKROYAL COLLECTION Pickering, 3 Upper Pickering Street, Singapore 058289

Attachments

QAF Announcement Response to QA FY2024 final.pdf

Total size =836K MB

Related Announcements

Related Announcements

27/03/2025 17:30:18

QAF LIMITED

Company Registration No. 195800035D (Incorporated in the Republic of Singapore)

ANNOUNCEMENT IN CONNECTION WITH THE COMPANY'S AGM TO BE HELD ON 25 APRIL 2025

- Introduction: QAF Limited ("QAF" or the "Company") refers to its Notice of Annual General Meeting ("AGM") dated 27 March 2025 notifying shareholders that the Company's AGM will be held on 25 April 2025 at 11.00 a.m., in wholly physical format.
- 2. **Group Financial & Business Highlights FY2024:** The FY2024 Financial & Business Highlights of the QAF Group are attached at **Annex A**.
- 3. **Response to questions from shareholders:** Responses to substantial and relevant questions which have been submitted in advance of the AGM by verified shareholder(s) are set out at **Annex B**.

By Order of the Board

Serene Yeo

Company Secretary 17 April 2025

ANNEX A

Group Financial & Business Highlights FY2024

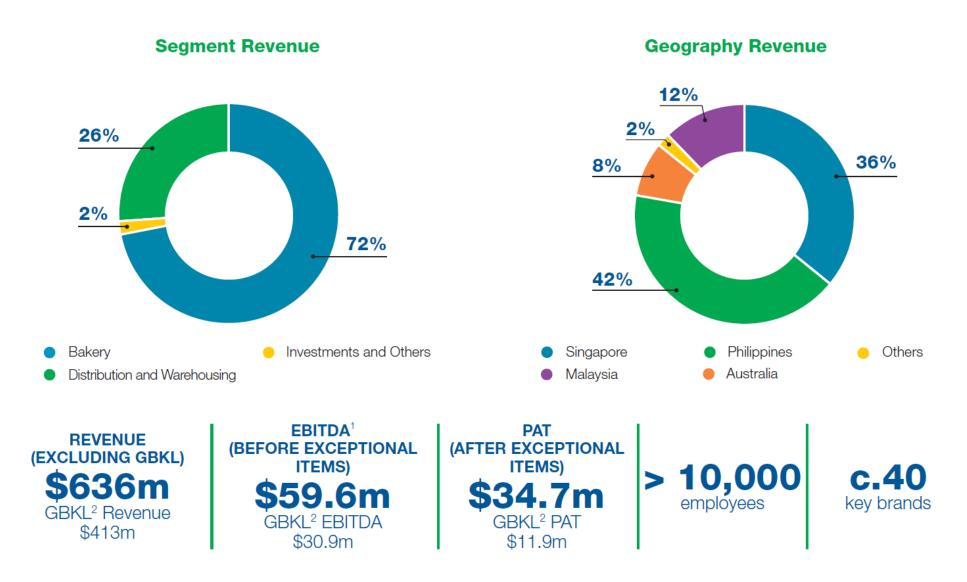


Group Financials & Business Highlights FY2024

FY2024 Financial Highlights

	FY2024	FY2023	Change
	\$' million	\$' million	%
Revenue	636.1	628.6	1
Earnings before Interest, Tax, Depreciation and Amortisation ("EBITDA") before exceptional items	59.6	48.0	24
EBITDA margin before exceptional items (%)	9.4%	7.6%	
Profit before Taxation ("PBT") after exceptional items	44.6	41.0	9
PBT margin after exceptional items (%)	7.0%	6.5%	
Profit after Taxation ("PAT") after exceptional items	34.7	27.6	26
PAT margin after exceptional items (%)	5.5%	4.4%	

FY2024 Business Overview



¹ Includes segment EBITDA of Bakery, Distribution and Warehousing, and Investments and Others.

² Reflects 100% of Gardenia Bakeries (KL) Sdn Bhd of which QAF's share of 50% has been reflected in the Group's EBITDA and PAT.

FY2024 Business Overview



BAKERY

REVENUE

\$456m

EBITDA³ (BEFORE EXCEPTIONAL ITEMS)

\$58.2m

EBITDA MARGIN

13%

16 **Factories**

Singapore: 2 Philippines: 5

Malaysia: 8 Australia: 1

Produced >

1.4 billion

units of bread product annually

c.81,000

third party outlets

routes

c.2,100 c.2,000 trucks



DISTRIBUTION AND WAREHOUSING

REVENUE

\$168m

EBITDA⁴

\$8.1m

EBITDA MARGIN

5%

> 10 export markets

c.20

overseas distributors 3

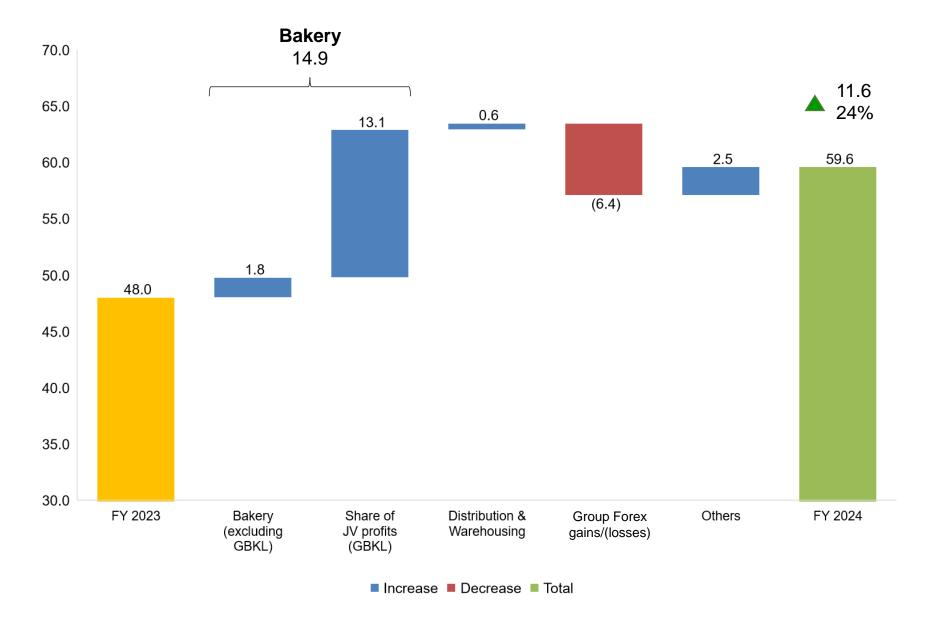
warehouses & cold store facilities

c.38,000 sqm of gross floor area

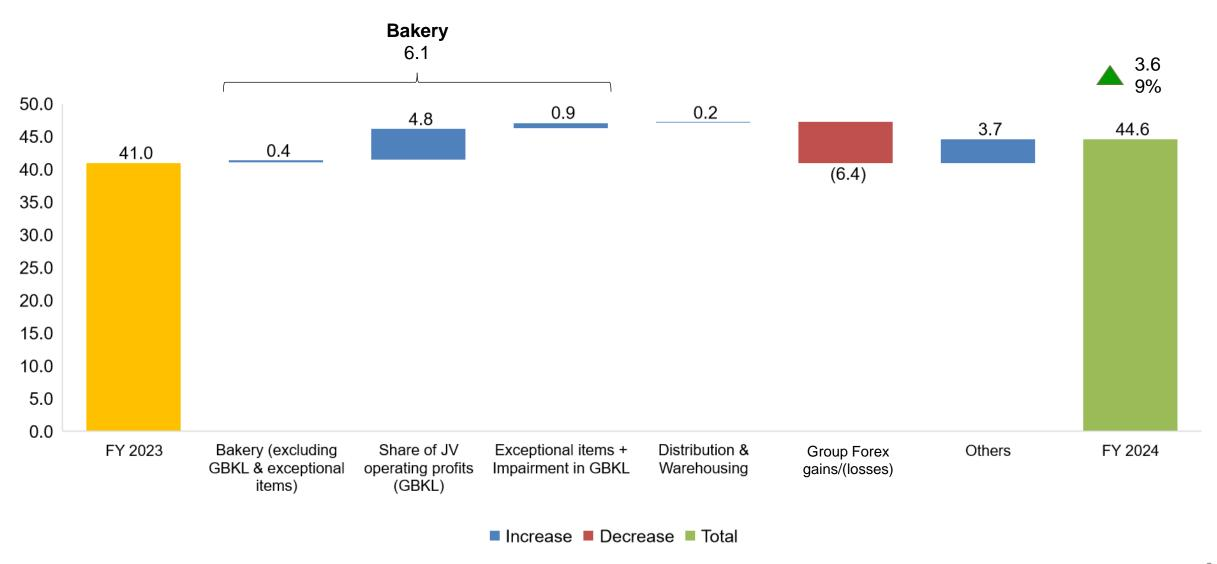
³ Excludes head office expenses and joint venture (GBKL) contribution.

⁴ Excludes head office expenses.

EBITDA before Exceptional Items Waterfall (\$m) - FY2024



PBT after Exceptional Items Waterfall (\$m) – FY2024





Earnings & Dividends

FY2024 Earnings and Dividends

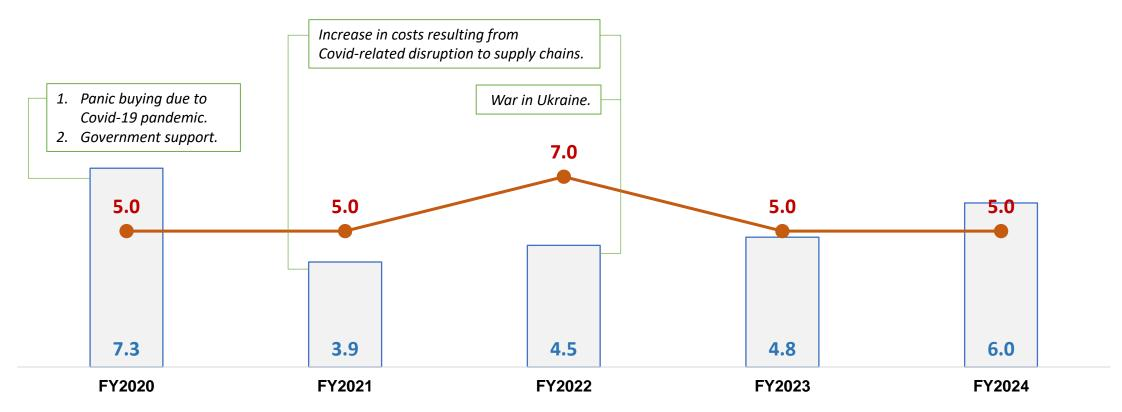
	FY2024	FY2023
Earnings per share	6.0¢	4.8¢
Ordinary dividend per share	5.0¢	5.0¢
Net gearing ratio (no. of times) ¹	(0.36)	(0.34)
Net asset value per share	86.9¢	84.6¢
Share price ²	83.5¢	81.5¢
Market capitalization ²	\$480m	\$469m

 $^{^{1}}$ Net gearing ratio is calculated by dividing net debt against equity attributable to owners of the Parent.

² FY2024: 83.5¢ as at 31 December 2024 (FY2023: 81.5¢ as at 29 December 2023)

Earnings & Dividends per Share (cents)

- QAF has paid at least 5 cents of total dividends since 2011.
- QAF total dividend yield is 6% based on closing share price of 83.5 cents at the end of 2024.



- EPS (cents) after exceptional items
- Total cash dividend (cents) per share

ANNEX B

Responses to Substantial and Relevant Questions

Based on questions received, the Company sets out its responses below, focussing on substantial and relevant questions. Where questions submitted overlap, the Company may set out its responses by way of subject matter/ themes.

Topic	Question	Response
1.	The Company received a question relating to the new US tariffs imposed on US importers and its impact on the Company.	At this stage, it is still early to envisage the impact of the new US tariffs. However, - QAF Group does not expect to be directly affected by the tariffs. - Many of the governments where our operations are located have expressed concerns about potentially higher inflation, lower growth rates and foreign currency exchange movements. These factors may impact on our business in the future.
2.	The Company received a question on the impact of oil prices on the Company.	How low crude prices may affect QAF: QAF Group operates a large distribution fleet of commercial vehicles. QAF Group raw material costs incorporate the freight for delivery to our plants. A sustained lowering of oil prices which translates into long-term fuel savings may reduce our distribution costs and assist in offsetting any other factors attributable to tariffs.

IMPORTANT NOTICE:

The information released in this announcement should be read in conjunction with the Company's FY2024 Annual Report including the Appendix thereto. Such information has been prepared without regard to the objectives, financial situation and/or needs of any specific persons. For the avoidance of doubt, it does not constitute or form any part of any offer, recommendation, invitation, inducement or solicitation to enter into any transaction including to buy, subscribe for or dispose of any securities in the Company. Where there are any forward-looking statements as to future matters including projections, if any, on the Group's anticipated future performance, please note that actual future performance, outcomes and results may differ materially from those expressed or implied in such forward-looking statements (if any) as a result of, inter alia, known and unknown risks, uncertainties, bases and assumptions including matters beyond the Group's control. Forward-looking statements are typically identified by words such as "will", "may", "could", "shall", "should", "believes", "estimates", "anticipates", "expects", "predicts", "targets", projects", "contemplates", "plans", "intends", "potential", "goal", "objective", "considers" and other similar words or expressions. Undue reliance should not be placed on any such forward-looking statements, which are based on current views on, amongst others, future events, trends and developments. There can be no assurance that such statements will be realised or prove to be correct. Save as may be required by any applicable Singapore law, the Company assumes no obligation to update or revise or publicise any statements, whether because of new information, circumstances, future events or otherwise. If the Company updates one or more forward-looking statements, no inference should be drawn that the Company will make additional updates with respect to those or other forward-looking statements. The inclusion of any statement in this announcement does not constitute an admission by the Company or any other person that the events or circumstances described in such statement are material. Where in doubt on any of the above matters, please seek independent professional advice.